WET LOCATION OUTDOOR / INDOOR SUSPENDED



PROJECT: TYPE:

APPLICATIONS

PERGOLAS TRELLIS TREES CANOPIES OPEN STRUCTURES

SPECIFICATIONS

SHADE	Acrylic sphere in various sizes. Consult factory for other type of material, custom shapes and sizes
FINISH	Opal white, clear and frosted. Consult factory for other colors
SOCKET	Medium base glazed porcelain socket
CORD	18/3 SVT black jacket, 10' standard. Longer length available, specify
VOLTAGE	120 volts or 12 volts
LAMP	LED medium base 120v and 10v, see page 3 for style, color, wattage and voltage details and options
TRANSFORMER	12VAC class II remote transformer required only for 12v lamps, see page 2 for details and options
CERTIFICATION	ETL listed for permanent damp or wet installations (2001431) MADE IN THE USA

PART NUMBER

SERIES	FINISH	VOLTAGE	LAMP	CORD LENGTH
DDS8 8" SPHERE	OW OPAL WHITE	120 120 V	SELECT	STD 10' STANDARD
DDS10 10" SPHERE	C CLEAR	12 12 V	PART NO FROM	SPECIFY
DDS12 12" SPHERE	F FROSTED	12V REQUIRES	PAGE 3	IF LONGER OR SHORTER
DDS18 18" SPHERE	CC CUSTOM COLOR	LOW VOLTAGE TRANSFORMER (Order separately)		IS REQUIRED



DDS - SPHERE OPTIONS

SERIES



DDS 8 8" SPHERE DIAMETER 4.5" Opening



DDS 10 10" SPHERE DIAMETER 4.5" Opening

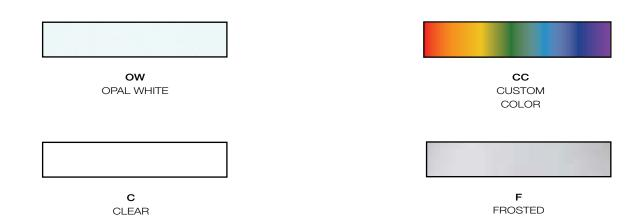


DDS 12 12" SPHERE DIAMETER 5.5" Opening



DDS 18 18" SPHERE DIAMETER 5.5" Opening

FINISHES



TRANSFORMERS



CLASS 2 OUTDOOR MAGNETIC TRANSFORMER REQUIRED FOR 12V LAMP ONLY

PLT2 - 60 - 12	60W - 120/12VAC - 1/5A	6 3/4" X 4 7/8" X 4 5/8"	5 LBS
PLT2 - 100 - 12	100W - 120/12VAC - 2/5A	6 3/4" X 4 7/8" X 4 5/8"	10 LBS

Outdoor listed enclosure NEMA 3R 5A Output circuit protection Dimmable with MLV dimmers only Potted for quiet operation and long life ETL listed, Meets UL 1571, 1838 and Article 411 of N.E.C



DDS - SPHERE LAMP OPTIONS

TRADITIONAL LAMPS, Wet Rated, Outdoor / Indoor



G16.5, 3.5W, 325L G16.5/C/24/325 24K, CLEAR G16.5/W/24/325 24K, WHITE G16.5/C/27/325 27K, CLEAR G16.5/W/27/325 27K, WHITE



S14, 1.5W, 150L S14/C/24/150 24K, CLEAR S14/W/24/150 24K, WHITE S14/C/27/150 27K, CLEAR S14/W/27/150 27K, WHITE



A19, 5.5W, 800L A19/C/27/800 27K, CLEAR A19/W/27/800 27K, WHITE A19/C/30/800 30K, CLEAR A19/W/30/800 30K, WHITE



G25, 3.5W, 350L G25/C/24/350 24K, CLEAR G25/W/24/350 24K, WHITE G25/C/27/350 27K, CLEAR G25/W/27/350 27K, WHITE



G40, 4.5W, 500L G40/C/24/500 24K, CLEAR G40/W/24/500 24K, WHITE G40/C/27/500 27K, CLEAR G40/W/27/500 27K, WHITE

VINTAGE LAMPS Wet Rated, Outdoor / Indoor



VC19, 3.5W, 22K, 350L VC19/AG/22/350 AMBER GLASS

SPECIALTY LAMPS



ST19, 3.5W, 22K, 350L ST19/AG/22/350 AMBER GLASS



G25, 3.5W, 22K, 350L G25/AG/22/350 AMBER GLASS



G40, 3.5W, 22K, 350L G40/AG/22/350 AMBER GLASS



A15, 3.5W, 250L, 12V A15/12/27/250 27K, CLEAR Low Voltage transformer required INDOOR / OUTDOOR



A19, 7.5W, 22K-65K, 800L A19/CT/800 TUNABLE WHITE INDOOR ONLY



G31, 7W, 20K-28K, 600L G31/MW/DW/600 MATT WHITE, DIM TO WARM INDOOR ONLY



G30, 6W, 22K, 420-480L G30/TG/420 TINTED GLASS G30/C/480 CLEAR GLASS INDOOR / OUTDOOR


All lamps dim to <10% using ELV/TE dimmer

Not all lamps fit the smaller decodrop sphere models, contact customer service for additional options including lamp shapes, lumen packages, color options or additional features.



DDS - SPHERE MOUNTING OPTIONS

TRELLIS / PERGOLA INSTALLATION SUGGESTIONS



Direct Box Mount

Surface mounted conduit and Weather proof J. Boxes with cover (by others) 1/2" Cord grip Supplied with fixture.

Loop Mount / J.Box

Secure cords to beam with zip ties Route cords to weatherproof J.Box (by others) J.Box for one or multiple fixtures 1/2" Cord grip supplied with fixture



Notes:

•12 VAC systems require remote class II transformer.

•12 VAC Systems can install without J.Box simple butt splice connection

TREE INSTALLATION SUGGESTIONS



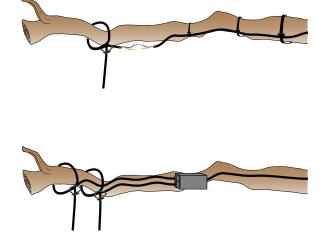
Loop Mount / Butt Splices

Butt splices with adhesive heat shrink for L.V Check codes for 120v. Use

* Order with long cords to route several to central larger J.Boxes Secure cord to branch with zip ties Allowing ample service loop allowing for future growth and adjustment.

Loop Mount / J.Box

Splice within weatherproof J.Box. Best for line & L.V installations. J.Box for one or multiple fixtures 1/2" Cord grip supplied with fixture



12 VAC systems require remote class II transformer mounted at base of tree.For security, best to stub up into tree using rigid or seal tight flex

CANOPY MOUNT / RECESSED J.BOX INSTALLATION



Canopy Recessed J. Box Mount

Recessed J.Box with w/p cover (by others) 1/2" Cord-grip supplied with fixture to secure top of cord to J.Box

Channel Mount

Aluminum channel, satin finish, custom length with single or multiple DECODROPS for surface or suspended mount



V-1

Consult factory for custom designs or custom requirements