

## WET LOCATION OUTDOOR / INDOOR SUSPENDED



PROJECT: TYPE:

#### **APPLICATIONS**

PERGOLAS TRELLIS TREES CANOPIES **OPEN STRUCTURES** 

## **SPECIFICATIONS**

SHADE	Brass or aluminum perforated tubes in various sizes. Consult factory for other type of material, custom shapes and sizes			
FINISH	Acid etched aged brass, verde green or custom powder coat. (Provide RAL No)			
SOCKET	Medium base glazed porcelain socket			
CORD	18/3 SVT black jacket, 10' standard. Longer length available, specify			
VOLTAGE	120 volts or 12 volts			
LAMP	LED medium base 120v and 12v, see page 3 for style, color, wattage and voltage details and options			
TRANSFORMER	12VAC class II remote transformer required only for 12v lamps, see page 2 for details and options			
CERTIFICATION	ETL listed for permanent damp or wet installations 2001431			

# PART NUMBER

SERIES	FINISH	VOLTAGE	LAMP	CORD LENGTH
<b>DDPT4/8</b> 4 X 8"	AB AGED BRASS	<b>120</b> 120 V	SELECT PART NO FROM PAGE 3	STD 10' STANDARD
DDPT4/12 4 X 12"	VB VERDE BRASS	<b>12</b> 12 V		FROM SPECIFY
<b>DDPT6/8</b> 6 X 8"	BA BRUSHED ALUMINUM	12V REQUIRES LOW VOLTAGE		IF LONGER OR SHORTER
<b>DDPT6/12</b> 6 X 12"	PCS POWDER COAT SILVER	TRANSFORMER		IS REQUIRED
	PCW POWDER COAT WHITE	(Order separately)		
	PCB POWDER COAT BLACK			
	PCC POWDER COAT CUSTOM (Provide RAL No.)			

3570 Lexington Ave. El Monte, CA 91731 quotes@primuslighting.com 626.442.4600 primuslighting.com V-1 05/22



# **DDPT - PERFORATED TUBE OPTIONS**

#### SERIES



**DDPT 4/8** 4" DIAMETER



DDPT 4/12 4" DIAMETER

12"



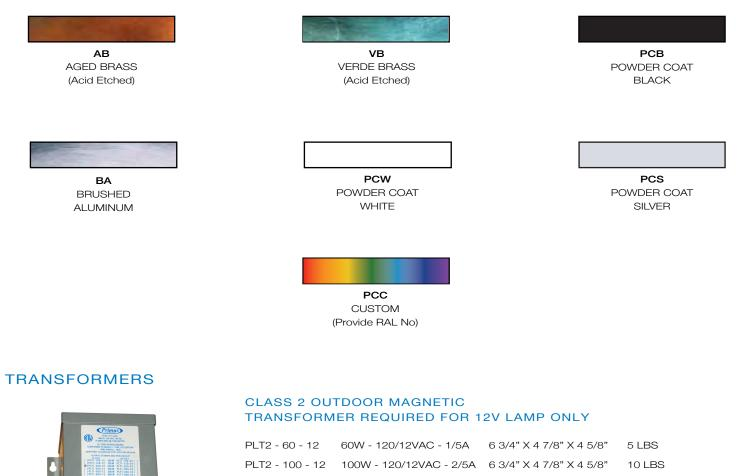
8'

**DDPT 6/8** 6" DIAMETER



DDPT 6/12 6" DIAMETER

# **FINISHES**



Outdoor listed enclosure NEMA 3R 5A Output circuit protection Dimmable with MLV dimmers only Potted for quiet operation and long life ETL listed, Meets UL 1571, 1838 and Article 411 of N.E.C



## TRADITIONAL LAMPS, Wet Rated, Outdoor / Indoor



S14, 1.5W, 150L S14/C/24/150 24K, CLEAR S14/W/24/150 24K, WHITE S14/C/27/150 27K, CLEAR S14/W/27/150 27K, WHITE



A19, 7.5W, 800L A19/C/27/800 27K, CLEAR A19/W/27/800 27K, WHITE A19/C/30/800 30K, CLEAR A19/W/30/800 30K, WHITE



G25, 3.5W, 350L G25/C/24/350 24K, CLEAR G25/W/24/350 24K, WHITE G25/C/27/350 27K, CLEAR G25/W/27/350 27K, WHITE



G40, 4.5W, 500L G40/C/24/500 24K, CLEAR G40/W/24/500 24K, WHITE G40/C/27/500 27K, CLEAR G40/W/27/500 27K, WHITE



T10, 3.5W, 22K, 350L T10/C/27/350 27K, CLEAR

#### VINTAGE LAMPS Wet Rated, Outdoor / Indoor



VC19, 3.5W, 22K, 350L VC19/AG/22/350 AMBER GLASS

## SPECIALTY LAMPS



ST19, 3.5W, 22K, 350L ST19/AG/22/350 AMBER GLASS



G25, 3.5W, 22K, 350L G25/AG/22/350 AMBER GLASS



G40, 3.5W, 22K, 350L G40/AG/22/350 AMBER GLASS



T10, 3.5W, 22K, 350L T10/AG/22/350 AMBER GLASS



A15, 3.5W, 250L, 12V A15/12/27/250 27K, CLEAR Low Voltage transformer required INDOOR / OUTDOOR



A19, 7.5W, 22K-65K, 800L A19/CT/800 TUNABLE WHITE INDOOR ONLY



G31, 7W, 20K-28K, 600L G31/MW/DW/600 MATT WHITE, DIM TO WARM INDOOR ONLY




G30, 6W, 22K, 420-480L G30/TG/420 TINTED GLASS G30/C/480 CLEAR GLASS INDOOR / ONLY

## All lamps dim to <10% using ELV/TE dimmer

Not all lamps fit the smaller decodrop perforated tube models, contact customer service for additional options including lamp shapes, lumen packages, color options or additional features.



# TRELLIS / PERGOLA INSTALLATION SUGGESTIONS



#### Direct Box Mount

Surface mounted conduit and Weather proof J. Boxes with cover (by others) 1/2" Cord grip Supplied with fixture.

#### Loop Mount / J.Box

Secure cords to beam with zip ties Route cords to weatherproof J.Box (by others) J.Box for one or multiple fixtures 1/2" Cord grip supplied with fixture



Notes:

•12 VAC systems require remote class II transformer.

•12 VAC Systems can install without J.Box simple butt splice connection

## TREE INSTALLATION SUGGESTIONS



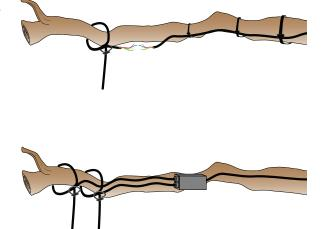
#### Loop Mount / Butt Splices

Butt splices with adhesive heat shrink for L.V Check codes for 120v. Use

\* Order with long cords to route several to central larger J.Boxes Secure cord to branch with zip ties Allowing ample service loop allowing for future growth and adjustment.

## Loop Mount / J.Box

Splice within weatherproof J.Box. Best for line & L.V installations. J.Box for one or multiple fixtures 1/2" Cord grip supplied with fixture



12 VAC systems require remote class II transformer mounted at base of tree.For security, best to stub up into tree using rigid or seal tight flex

## CANOPY MOUNT / RECESSED J.BOX INSTALLATION

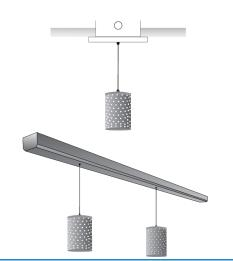


#### Canopy Recessed J. Box Mount

Recessed J.Box with w/p cover (by others) 1/2" Cord-grip supplied with fixture to secure top of cord to J.Box

#### **Channel Mount**

Aluminum channel, satin finish, custom length with single or multiple DECODROPS for surface or suspended mount



V-1

Consult factory for custom designs or custom requirements